





	6			YA W
Pink Asiatic Pheasants	8			
Blue Asiatic Pheasants	10			
How We Make Burleigh	12			
Ink Blue Hibiscus	14			
Ink Blue Palisade	16		6	
Ink Blue Pollen	18			
Our Story	20		111	
Blue Arden	22			
Blue Calico	24			
Pale Blue Felicity	26			
Burleigh Design	28			/Ann Q
Blue Regal Peacock	30	. 5		10 YhU
Green Regal Peacock	32	l l		DUV 3
Black Regal Peacock	34			
Gift Range	36			
				RI

In July 1851, 'Hulme & Booth' founded a business manufacturing earthenware in the centre of the 'Mother Town' of The Potteries, Burslem. Little is known about the lives of these two men, but the company was successful for over a decade. II years later, Frederick Rathbone Burgess and William Leigh took over.

Burgess was a man with great business acumen. Leigh had been working in the pottery industry from childhood. Their combination of creative talent and practical skills meant that the company sat on solid foundations; 'Burgess & Leigh' were set apart from the myriad of manufacturers. Leigh was known locally as a kind, fair employer. He understood the importance of running a factory whilst considering the welfare of its workers, having experienced these conditions first-hand. In 1888, growth of the company meant a more suitable home was needed. The owners commissioned a purpose-built factory on the banks of the Trent & Mersey Canal. Middleport Pottery, still our home today, is known for being a 'model factory'; filled with the most modern technology and a special layout designed to help the flow of ware through the factory.

As the business continued to grow, the introduction of a new pattern formed from a portmanteau of the founder's names, 'Burleigh', giving rise to a new brand name in 1903. This was and still is known worldwide as a true icon of British luxury and design. As the company made the short move from the centre of Burslem to Middleport Pottery in 1889, Leigh passed on the challenge of running the new factory to Burgess and his son Richard, along with Leigh's son Edmund. This became known locally as the 'Seven Oven Works', thanks to huge bottle ovens which loomed over the skyline; one of which is still intact today.

Green Asiatic Pheasants

Our Green Asiatic Pheasants collection sets the perfect backdrop for delicious home-cooked dishes. This detailed motif from 1862 has been updated with a new deep green colour, highlighting the intricacy of the linework and tonal variation of colour. Mix and match with pink and blue Asiatic Pheasants or layer with Green Regal Peacock. Each piece is proudly handmade in The Potteries.







Tea Cup & Saucer Cup 187ml ½pt | 839010001 Saucer | 839010002



Breakfast Cup & Saucer Cup 420ml ¾pt | 839010040 Saucer | 839010022



Mug 284ml ½pt | 839010611



Tankard Jug Large 1.11tre 2pt | 839010415



Butter Pat 12cm 5" | 839011026



Plate x4 25cm 10" | 839040005



Plate x4 22cm 9" | 839040073



Plate x4 17.5cm 7" | 839040003



Cereal Bowl x4 16cm 6¹/₄" | 839040007



Pudding Soup Bowl x4 20.5cm 8" | 839040075



Pasta Bowl x4 23cm 9" | 839040044







Tea Cup & Saucer Cup 187ml ½pt | 820010001 Saucer | 820010002



Breakfast Cup & Saucer Cup 420ml ¾pt | 820010040 Saucer | 820010022



Mini Mug 140ml | 820010402



Mug 284ml ½pt | 820010611



Tea Pot Large 800ml 1½pt | 820010121 Small 400ml ¾pt | 820010122



Tankard Jug Medium 568ml 1pt | 820010413



Tankard Jug Small 284ml ½pt | 820010414



Tankard Jug Mini 160ml ¼pt | 820010412



Rectangular Tray 28cm 11" | 820010076



Rectangular Platter Small 25cm 10" | 820010289



Mini Teapot Tray 13.5cm 3½" | 820012709



Cow Creamer (Gift Boxed) 150ml ¹/₄pt | 823011613



Three-Tiered Cake Stand (Gift Boxed) 820047055



Two-Tiered Cake Stand (Gift Boxed) 820040050



Plate x4 25cm 10" | 820040005



Plate x4 22cm 9" | 820040073



Plate x4 17.5cm 7" | 820040003



Sugar Bowl Dia 9.5cm 4" | 820011017



Footed Bowl Mini 12cm 5" | 820010017



Cereal Bowl x4 16cm 6¹/₄" | 820040007



Pudding/Soup Bowl x4 20.5cm 8" | 820040075



Pasta Bowl x4 23cm 9" | 820040044





Espresso Cup & Saucer Cup 75ml | 813010011 Saucer | 813010012



Tea Cup & Saucer Cup 187ml ½pt | 813010001 Saucer | 813010002



Breakfast Cup & Saucer Cup 420ml ¾pt | 813010040 Saucer | 813010022



Mini Mug 140ml | 813010402



Mug 284ml ½pt | 813010611 375ml ¾pt | 813010612



Sandringham Mug 284ml ½pt | 813011611



Tea Pot Large 800ml 1½pt | 813010121 Small 400ml ¾pt | 813010122



Tankard Jug Large I.I ltre 2pt | 813010415



Tankard Jug Medium 568ml lpt | 813010413



Three-Tiered Cake Stand (Gift Boxed)



813047055



Footed Bowl



Large 28cm II" | 813010060



Plate x4 22cm 9" | 813040073

Plate x4 25cm 10" | 813040005

Plate x4 17.5cm 7" | 813040003

Butter Pat 12cm 5" | 813011026

Cereal Bowl x4



Footed Bowl



Footed Bowl



Pudding/Soup Bowl x4 20.5cm 8" | 813040075



Pasta Bowl x4 23cm 9" | 813040044



Tankard Jug Small 284ml ½pt | 813010414 Mini 160ml 1/4pt | 813010412

Mini Tot 20ml | 813019069

Dutch Jug Small 284ml ½pt | 813010014



Two-Tiered Cake Stand (Gift Boxed) 813040050



Butter Dish 400g | 11b | 813010026



Cow Creamer (Gift Boxed) 150ml ¼pt | 823011013



Jam Pot / Covered Sugar 250g ½lb | 813010064



Etruscan Jug

Small I.Iltre 2pt | 813010114

Etruscan Jug Large 2.2ltre 4pt | 813010115



13.5cm 31/2" | 813012709





Rectangular Platter Large 34cm 13½" | 813010288 Small 25cm 10" | 813010289





Footed Bowl Medium 20cm 8" | 813010061



Small 16cm 6" | 813010062



Mini 12cm 5" | 813010017



Sugar Bowl Dia 9.5cm 4" | 813011017

All our wares are made by hand in Stoke-on-Trent, England, using traditional techniques passed down through generations of skilled craftspeople. These are just some of our processes.

Slip House

Our clay is made to a unique recipe containing ball clay and china clay. The high proportion of china clay gives our ware strength, and its soft white hue. It arrives as flat blocks called 'cake' and either gets broken and fed into the pug mill to create cylinders of clay for plates and bowls, or heads to a tank where it becomes liquid clay called 'slip' for casting.



Our ware is formed with a mould, either by slip casting or by combining a mould with a profile tool. We keep an archive of 'block moulds' (our originals) which we cast fresh plaster onto to form the working moulds which shape our ware.

Casting

Moulds are filled with slip and left for the plaster body of the mould to evenly suck water from the slip, leaving a uniform skin coating the inside of the mould cavity. The time this takes is judged our expect casters, to create the perfect thickness. The excess slip in the mould is then tipped out and the cast left to firm up before it is unpacked.

Fettling and Sponging

Once our cast ware is dry, it's 'fettled and sponged' to ensure a smooth finish to our products. 'Fettling' is the process of trimming back seams in the clay created by joins in the plaster moulds. Once all seams are trimmed, our Spongers all smooth the surfaces.









Large Bowl Making

Large bowls are made on a traditional piece of equipment called a 'jigger-jolley'. This machine rotates a large mould beneath a shaping tool. The shaping tool is manually raised and lowered with one hand, whilst the other hand sponges the surface smooth. The foot is then sealed by hand by throwing the clay back onto itself.

Flatware Making


'Flatware' refers to plates and shallow bowls; each made from pugged clay. The cylinders of pugged clay are cut into slices which are then flattened like a pancake. This process is called 'batting out'. This thin piece of clay is then thrown onto a mould attached to a rotating head. As the mould head rotates, a profile tool lowers and turns the shape of the plate back into the clay.

Towing

Before our plates are fired, the edges are smoothed in a process known as 'towing'. Towing finishes the plate edge, allowing glaze to flow evenly over the surface. This process is very delicate as the plates are very fragile before firing.

Handling

We attach most of handles by hand, casting them separately to the body of the cup. These individual handles are trimmed using a cutter to give them a perfect fit to our different shapes and precisely attached using sticky slip. The excess sticky slip is then sponged away with a lollipop sponge leave a seamless finish.









Biscuit Firing

When dried, our ware's ready for its first firing; called biscuit or 'bisque' firing. Each piece is carefully placed onto a Kiln Car sat on rails like train tracks, standing over 2 metres tall. The kiln reaches over IIOO°C to create 'biscuit ware' and can take up to 48 hours to cool.

Biscuit Selection

During biscuit selection, freshly fired biscuit our ware is thoroughly checked for imperfections. First the appearance of the shape is checked, then the pieces are gently struck together; the sound produced determining structural integrity. Finally, each piece is firmly brushed ensure an even surface for decoration. ready

Tissue Printing


Our unique decorating process begins with printing our patterns from an engraved copper cylinder or 'roller'. These rollers are warmed through and coated with ink; fine tissue paper is thread through the machine, pressed against the roller, and prints in one continuous stream.

Tissue Transfer

Our skilled decorators size up these lengths of printed tissue against the item of ware to be decorated. Pieces of printed tissue are then cut by eye to fit each section of the shape. The edge of the tissue is then pressed onto the ware, the tack of the ink securing it in place. The rest of the tissue is then teased around the curves of the rest of the shape; the transferer will pinch and wrap the tissue to ensure a snug fit to the biscuit ware.









Rubbing

Our printed patterns are then secured in place by rubbing the back of the tissue with small pieces of flannel to ensure it is in position. A stiff nylon brush, called a stumper, is dipped into soft soap and forcefully rubbed onto the tissued surface. Our tissue paper is specially made to be strong when wet so, as long as the technique of rubbing is correct, the pattern stays intact.

Glazing

Once our patterns have been firmly fired onto the ware, they're split into two tracks for either dipping or spraying. During dipping, each piece of holloware (teacups, jugs, bowls) is fully submerged in liquid glaze by hand, twisted and pulled out; with any excess glaze removed with a deft shake of the wrist.



The items are loaded back on to the Kiln Car again. This final firing takes each piece over 1000°C. The kiln gradually builds in temperature until the thin coatings of glaze melt and combine forming a thin glossy layer, much like glass.

Glost Selecting

Whilst our ware is quality checked by our craftsmen on its journey through the factory, we can't count our pots until they have passed the eagle eyes of our Glost Selectors. Using sight, touch and sound, they work as a team to check every piece is up to our Burleigh quality.









Ink Blue Hibiscus

A modern classic, Hibiscus follows the great floral tradition of Burleigh Pottery with a statement all-over cover of double hibiscus flowers and foliage. This pattern forms part of Collection One, all proudly made by hand in Staffordshire. Use for breakfast, lunch or dinner and try layering with pieces of Pollen and Palisade or mix and match with other designs in the same colour palette.







Espresso Cup & Saucer Cup 75ml | 802010011 Saucer | 802010012



Coffee Can & Saucer Can 175ml | 802010101 Saucer | 802010112



Mug 300ml | 802010600



Tankard Jug Large 1.11tre 2pt | 802010415



Rectangular Platter Large 34cm 13½" | 802010288



Plate x4 26.5cm 101/2" | 802040031



Plate x4 21.5cm 8½" | 802040072



Plate x4 19cm 7½" | 802040004



Footed Bowl Mini 12cm 5" | 802010017



Pasta Bowl x4 23cm 9" | 802040044



Footed Bowl Large 27.5cm | | 802010117







Plate x4 26.5cm 10½" | 803040031



Plate x4 21.5cm 8½" | 803040072



Plate x4 19cm 7½" | 803040004



Pasta Bowl x4 23cm 9" | 803040044



Espresso Cup & Saucer Cup 75ml | 803010011 Saucer | 803010012



Coffee Can & Saucer Can 175ml | 803010101 Saucer | 803010112



Mug 300ml | 803010600



The first new Burleigh design in a generation; Pollen is a daring, honeycomb motif interspersed with bees. An unequivocally industrious and productive pattern, every bee is individually placed, making each one unique. An asymmetric print has never been developed before and this forms part of Collection One, alongside Hibiscus and Palisade, all handmade here in England. Ideal for brunch or entertaining friends.





Espresso Cup & Saucer Cup 75ml | 804010011 Saucer | 804010012



Plate x4 26.5cm 10½" | 804040031



Coffee Can & Saucer Can 175ml | 804010101 Saucer | 804010112



Plate x4 21.5cm 8½" | 804040072



Mug 300ml | 804010600



Plate x4 19cm 7½" | 804040004



Tankard Jug Small 284ml ½pt | 804010414



Pasta Bowl x4 23cm 9" | 804040044



Tankard Jug Large 1.11tre 2 pt | 804010415



Mini Footed Bowl 12cm 5" | 804010017



Rectangular Platter Large 34cm 13½" | 804010288



Small Footed Bowl 16cm 6" | 804010062



Rectangular Platter Small 25cm 10" | 804010289

28th July 1851

Where it all began.. 'Hulme & Booth' founded a pottery business manufacturing Earthenware, located in the Central works, Burslem. Little is known about Mr Booth and Thomas Hulme and the IIyear tenure they had over the concern; but it is known that amongst their wares was none other than 'Asiatic Pheasants' the pattern that remains with us from these earliest of days and is a true icon of Burleigh Pottery.

1862

Frederick Rathbone Burgess and William Leigh formed a partnership and took over 'Hulme & Booth', renaming the company 'Burgess & Leigh'. Frederick had great business acumen, and William was a conscientious potter, gifted not just with skill but also an understanding mind when it came to his employees. This combination set 'Burgess & Leigh' apart from the myriad of earthenware manufacturers in the area at the time.

Burgess & Leigh continued to export most of its output including tea sets and dinner ware to the Americas via the Lancashire ports, despite the turmoil created by the American civil war. Although patterns from time were quite simple, the continued popularity of Asiatic Pheasants and earliest versions of our Willow pattern stand out as examples of more complex patterns.


1881

1864

Burgess & Leigh joined the dozens of potteries who maintained a London showroom. Showing the increased importance of the 'Home market'.









1888-1889

In just one short year Middleport Pottery was complete. It was considered a 'model' pottery; replete with the most modern machinery. A specially designed layout of departments 'shops' sat in a well thought out flowing system, meaning ware was less likely to be broken or damaged as it travelled around the building. Workers were well accommodated with ovens provided for heating meals and wash rooms for cleaning up at the end of the day. All meant staff were far better cared for than at many more old-fashioned factories.

1903

The 'Burleigh' pattern was first produced, giving rise to a new brand name. The portmanteau of the founders names' Burgess & Leigh' soon became better known than the actual company name. This year also saw the first use of the 'globe' backstamp, symbolising the pottery's international place at the forefront of the Staffordshire ceramics industry.

1913

The exquisite Blue Regal Peacock collection catches the eye of Queen Mary at its launch in Harrods, London.

1914

As many factory workers left to fight in Europe, the number of female workers increased from almost half the 500 or so staff to cover the majority of jobs on the factory. Taking on roles not often carried out by women, we always remember the important part played not just keeping the fire's burning at home, but the kilns too!









1968

Calico was first written into the Burleigh pattern book on 1st February 1968 as pattern no. 9086 and has been in continuous production ever since. It began life with a visitor from America clutching a scrap of old floral fabric in his hand. An agent of a US distributor, he was convinced that this pattern would make a great design on ceramics; he was right. The fabric scrap inspired our designers to produce a pattern that both referenced Burleigh's history and embraced mood and style of the 1960's.

1985

Home Farm was released; the last truly new pattern to be designed in house for some time. As concentrated company on using its valuable archive, the pottery industry buckled around it as the decline Cheap continued. imports flooded the market and, whilst some companies modernised, some also outsourced. Burleigh carried on, and although great difficulties were experienced and the entire business faced losses and challenges - we were resilient and survived to continue to tell our tale.

The Burleigh Factory Shop was opened and is now a muchloved element of the company, with our customers travelling from near and far to see us; the Factory Shop is now a visitor attraction in its own right.

2010

1999

We changed hands once more. Denby Pottery took over and recognised the skills within the Burleigh team. The building placed in the care of was 'Princes Regeneration who invested Trust' £9 million in restoring the now 120-year-old building.









2015

Burleigh had now been the sole preserver of tissue printing fortransfer well over two decades. However, the loss of skill within the industry made it impossible to maintain our roller archive, let alone start new patterns. Burleigh looked back at our founders, and the way they had embraced modernity 127 years prior to improve the factory conditions; they invested a little in research and looked to once again bring technology into the fold to preserve the skills of its unique decoration.



The first new printing roller is cut using new technology. This roller is "Calico" and has now been used to produce over 90,000 pieces of tissue transfer decorated ware.



Burleigh launches its first new pattern in a generation; Pollen - forming part of Collection Collection One. One celebrates the way Burleigh has been decorating its wares with traditional tissue transfer since it began in 1851. The same skilled hands, imbued with the same tacit artistry, have been given a new challenge.

2023

In 2023 Burleigh continue to use the best making and decorating techniques available, resulting in the most beautiful and characterful ceramics in the world. We continue to make every piece at our home in the 'Mother Town' of Burslem in Stoke-on-Trent, England, where these skills have passed from generation to generation for over 170 years.















Tea Cup & Saucer Cup 187ml ½pt | 812010001 Saucer | 812010002



Breakfast Cup & Saucer Cup 420ml ¾pt | 812010040 Saucer | 812010022



Mug 284ml ½pt | 812010611



Sandringham Mug 284ml ½pt | 812011611



Tea Pot Large 800ml 1½pt | 812010121 Small 400ml ¾pt | 812010122



Jam Pot / Covered Sugar 250g ½lb | 812010064



Sugar Bowl Dia 9.5cm 4" | 812011017



Mini Teapot Tray 13.5cm 3½" | 812012709



Rectangular Tray 28cm 11" | 812010076



Rectangular Platter 25cm 10" | 812010289



Butter Dish 400g IIb | 812010026



Tankard Jug Medium 568ml Ipt | 812010413



Tankard Jug Small 284ml ½pt | 812010414



Tankard Jug Mini 160ml ¼pt | 812010412



Dutch Jug Small 284ml ½pt | 812010014



Cow Creamer (Gift Boxed) 150ml 1/4pt | 823011213



Plate x4 26.5cm 10" | 812040031



Plate x4 21.5cm 9½" | 812040072



Plate x4 19cm 7½" | 812040004



Cereal Bowl x4 16cm 61/4" | 812040007



Pudding/Soup Bowl x4 20.5cm 8" | 812040075



Pasta Bowl x4 23cm 9" | 812040044



Footed Bowl
Medium 20cm 8" | 812010061
Small 16cm 6" | 812010062
Mini 12cm 5" | 812010017

Blue Calico

Calico was first added to the Burleigh pattern book in 1968 and has been in production ever since. With every piece of Blue Calico made by hand in the heart of The Potteries, it's inspired by 19th-century indigo fabric. The rich cobalt blue tones and scrolling blossom design complement both casual family dining and special occasions alike. Layer Calico for a bold look or mix and match with other blues.





Espresso Cup & Saucer Cup 75ml | 815010011 Saucer | 815010012



Tea Cup & Saucer Cup 187ml ½pt | 815010001 Saucer | 815010002



Breakfast Cup & Saucer Cup 420ml ³/₄pt | 815010040 Saucer | 815010022



Mini Mug 140ml | 815010402



Mug 284ml ½pt | 815010611 375ml ¾pt | 815010612



Sandringham Mug 284ml ½pt | 815011611



Tea Pot Large 800ml 1½pt | 815010121



Tea Pot Small 400ml ³/₄pt | 815010122



Tankard Jug Large 1.11tre 2pt | 815010415



Three-Tiered Cake Stand (Gift Boxed) 815047055



Footed Bowl Large 27.5cm | I " | 815010060



Plate x4 26.5cm 101/2" | 815040031



Tankard Jug Medium 568ml lpt | 815010413



Two-Tiered Cake Stand (Gift Boxed)



Footed Bowl Small 16cm 61/4" | 815010062



Plate x4 21.5cm 81/2" | 815040072



Tankard Jug Small 284ml ½pt | 815010414



Dutch Jug Small 284ml ½pt | 815010014



Footed Bowl Mini 12cm 5" | 815010017



Plate x4 19cm 71/2" | 815040004



Tankard Jug Mini 160ml ¼pt | 815010412





Sugar Bowl Dia 9.5cm 4" | 815011017



Butter Pat 12cm 4¾" | 815011026



Mini Tot 20ml | 815019069



Etruscan Jug Small I.IItre 2pt | 815010114



Jam Pot / Covered Sugar 250g ½lb | 815010064



Cereal Bowl x4 16cm 6½" | 815040007



Cow Creamer (Gift Boxed) I50ml ¼pt | 823011413





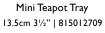


Pudding/Soup Bowl x4 20.5cm 8" | 815040075



Pasta Bowl x4 568ml lpt | 815040044









Espresso Cup & Saucer Cup 75ml | 819010011 Saucer | 819010012



Tea Cup & Saucer Cup 187ml ½pt | 819010001 Saucer | 819010002



Tankard Jug Medium 568ml lpt | 819010413



Rectangular Tray 28cm 11" | 819010076

Rectangular Platter 25cm 10" | 819010289



Plate x4 26.5cm 10½" | 819040031

Plate x4 21.5cm 8½" | 819040072



Breakfast Cup & Saucer Cup 420ml ³/₄pt | 819010040 Saucer | 819010022



Tankard Jug

Small 284ml ½pt | 819010414

Tankard Jug Mini 160ml ¼pt | 819010412



Footed Bowl Medium 20cm 8" | 819010061

Footed Bowl Small 16cm 6" | 819010062



Plate x4 19cm 7½" | 819040004



Mini Mug

Mug 284ml ½pt | 819010611



Mini Tot 20ml | 819019069



Footed Bowl Mini 12cm 5" | 819010017



Cereal Bowl x4 16cm 6¹/₄" | 819040007



Sandringham Mug 284ml ½pt | 819011611



Small 284ml ½pt | 819010014



Sugar Bowl 9.5cm 4" | 819011017



Pudding/Soup Bowl x4 20.5cm 8" | 819040075

Pasta Bowl x4

23cm 9" | 819040044





Butter Dish 400g Ilb | 819010026



Two-Tiered Cake Stand (Gift Boxed) 819040050





Tea Pot Small 400ml ³/₄pt | 819010122



Mini Teapot Tray 13.5cm 3½" | 819012709



Cow Creamer (Gift Boxed) 150ml ¹/₄pt | 823011513



To cast all of our Burleigh teapots, we start with an unusual step; we insert a separate clay grid into the spout portion of our moulds. This grid regulates the flow of liquid from the teapot body into the spout, stopping it sputtering or dripping. This hidden design gives our finished teapots their distinctive drip-free pour.







Espresso Cup & Saucer Cup 75ml | 842010011 Saucer | 842010012



Tankard Jug Medium 568ml lpt | 842010413



Rectangular Tray 28cm 11" | 842010076



Plate x4 25cm 10" | 842040005



Tea Cup & Saucer Cup 187ml ¹/₃pt | 842010001 Saucer | 842010002



Etruscan Jug Small I.Iltre 2pt | 842010114



Rectangular Platter Large 34cm 131/2" | 842010288



Plate x4 22cm 9" | 842040073



Breakfast Cup & Saucer Cup 420ml 3/4pt | 842010040 Saucer | 842010022



Etruscan Jug Large 2.2ltre 4pt | 842010115



Three-Tiered Cake Stand (Gift Boxed) 842047055



Plate x4 17.5cm 7" | 842040003



140ml | 842010402



Cream Jug 255ml ½pt | 842012015



Two-Tiered Cake Stand (Gift Boxed)



Cereal Bowl x4 16cm 61/4" | 842040007



284ml ½pt | 842010611

Tea Pot



Cow Creamer (Gift Boxed) I50ml ¼pt | 842011013



842040050



Pudding/Soup Bowl x4 20.5cm 8" | 842040075



Large 500ml 1pt | 842010121



Mini Teapot Tray 13.5cm 3½" | 842012709



Sugar Bowl Dia 9.5cm 4" | 842011017



Pasta Bowl x4 23cm 9" | 842040044



Jam Pot / Covered Sugar 480g | 11b | 842010017



Foot Bath 44cm 17" | 842011349



Mini Footed Bowl Dia 12cm 5" | 842010016



Octagonal Bowl Medium 20.5cm 8" | 842010767

Green Regal Peacock

Re-imagined in rich tonal green, the Green Regal Peacock collection is a contemporary update to a 1913 design. Presented to King George V and Queen Mary by Burgess & Leigh on their royal visit to The Potteries; a refreshed copper engraving was produced a century later. Every piece is handmade in Staffordshire. Layer with iconic Blue or Black Regal Peacock colours to elevate everyday dining and special occasions or try mixing with Green Asiatic Pheasants.







Plate x4 25cm 10" | 805040005



Plate x4 22cm 9" | 805040073



Plate x4 17.5cm 7" | 805040003



Footed Mug (Gift Boxed) 300ml | 805010041



Pudding/Soup Bowl x4 20.5cm 8" | 805040075



Pasta Bowl x4 23cm 9" | 805040044

Black Regal Peacock

The striking Asian bird motifs and dark, rich tones of the Black Regal Peacock collection bring a majestic charm to any table setting. A chic, contemporary take on a Burleigh classic; this pattern is a monochrome lovers must-have. First introduced in 1913 and revived a century later; every single piece is made by hand in England. Perfect for layering with Regal Peacock designs in other colours.





Espresso Cup & Saucer Cup 75ml | 855010011 Saucer | 855010012



Tankard Jug Mini 160ml | 855010412 Medium 568ml lpt | 855010413



Rectangular Tray 28cm 11" | 855010076



Plate x4 25cm 10" | 855040005



Tea Cup & Saucer Cup 187ml ¹/₃pt | 855010001 Saucer | 855010002



Etruscan Jug Small I.Iltre 2pt | 855010114



Rectangular Platter Large 34cm 131/2" | 855010288



Plate x4 22cm 9" | 855040073



Breakfast Cup & Saucer Cup 420ml 3/4pt | 855010040 Saucer | 855010022



Etruscan Jug Large 2.2ltre 4pt | 855010115



Three-Tiered Cake Stand (Gift Boxed) 855047055



Plate x4 17.5cm 7" | 855040003



140ml | 855010402



Cream Jug 255ml ½pt | 855012015



Two-Tiered Cake Stand (Gift Boxed) 855040050



Cereal Bowl x4 16cm 61/4" | 855040007



284ml ½pt | 855010611

Tea Pot Large 500ml lpt | 855010121



Cow Creamer (Gift Boxed) I50ml ¼pt | 855011013

Mini Teapot Tray

13.5cm 3½" | 855012709



Sugar Bowl



Pudding/Soup Bowl x4 20.5cm 8" | 855040075



Jam Pot / Covered Sugar 480g | 11b | 855010017



Foot Bath 44cm 17" | 855011349



Dia 9.5cm 4" | 855011017



Mini Footed Bowl Dia 12cm 5" | 855010016



Pasta Bowl x4 23cm 9" | 855040044



Octagonal Bowl Medium 20.5cm 8" | 855010767





Cow Creamer

AVAILABLE IN:
Blue Arden | 823011213
Blue Asiatic Pheasants | 823011013
Pink Asiatic Pheasants | 823011613
Blue Calico | 823011413
Pale Blue Felicity | 823011513
Blue Regal Peacock | 842011013
Black Regal Peacock | 855011013



Teapot Small Teapot

AVAILABLE IN:
Blue Arden | 812040754
Blue Calico | 815045222
Blue Asiatic Pheasants | 813045222
Pink Asiatic Pheasants | 820040754
Pale Blue Felicity | 819040754

Large Teapot

AVAILABLE IN:
Blue Regal Peacock | 842045221
Black Regal Peacock | 855045221



Footed Mug Green Regal Peacock | 805010041



Three-Tiered Cake Stand

AVAILABLE IN:

Blue Asiatic Pheasants | 813047055
Pink Asiatic Pheasants | 820047055
Blue Calico | 815047055
Blue Regal Peacock | 842047055
Black Regal Peacock | 855047055
Mixed | 823047053 (Blue Asiatic Pheasants, Blue Felicity & Blue Calico)



Two-Tiered Cake Stand

AVAILABLE IN:

Blue Asiatic Pheasants | 813040050 Pink Asiatic Pheasants | 820040050 Blue Calico | 815040050 Pale Blue Felicity | 819040050 Blue Regal Peacock | 842040050 Black Regal Peacock | 855040050



Kiln Ring Decoration Green Regal Peacock | 805018003 Blue Regal Peacock | 842018003 Burgundy Regal Peacock | 806018003



Modellers Decoration Green Regal Peacock | 805018008 Blue Regal Peacock | 842018008 Burgundy Regal Peacock | 806018008



Three Piece Teacup Gift Set (Teacup, Saucer & Small Plate)

AVAILABLE IN:

Blue Arden | 812040752

Blue Asiatic Pheasants | 813045056

Pink Asiatic Pheasants | 820040752

Green Asiatic Pheasants | 839045056

Blue Calico | 815045056

Pale Blue Felicity | 819040752

Blue Regal Peacock | 842040752

Black Regal Peacock | 855045056



Three Piece Breakfast Cup Gift Set (Breakfast Cup, Saucer & Small Plate)

AVAILABLE IN:

Blue Arden | 812040753

Blue Asiatic Pheasants | 813045057

Pink Asiatic Pheasants | 820040753


Green Asiatic Pheasants | 839045057

Blue Calico | 815045057

Pale Blue Felicity | 819040753

Blue Regal Peacock | 842040753

Black Regal Peacock | 855045057



8ltrs 14pt | 854010116

BURLEIGH EST® 1851

Trade customers can contact us on: 01773 740740

or by email: customer.services@burgessandleigh.co.uk

Address for correspondence: Burgess & Leigh, Pottery Lane, Denby, Derbyshire, DE5 8NX

Private customers can contact our retail team on: factoryshop@burleigh.co.uk

or visit us in our factory shop: Middleport Pottery, Port Street, Burslem, Stoke-on-Trent, ST6 3PE

www.burleigh.co.uk



@burleighpottery



/Burleigh.Pottery

MADE IN ENGLAND